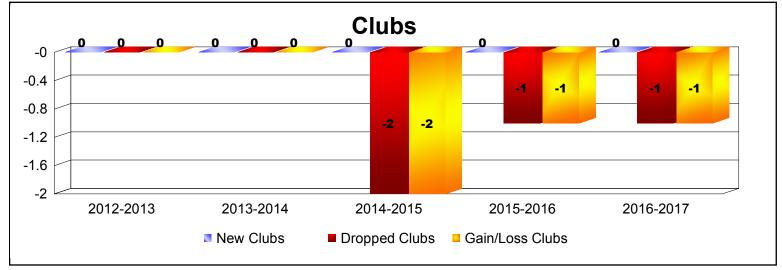
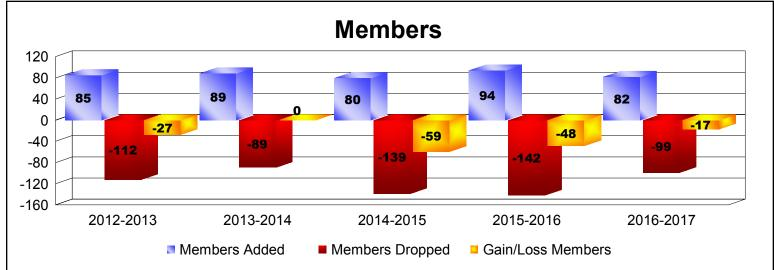
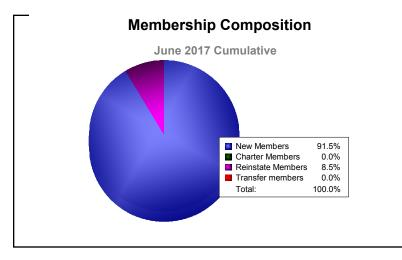
District 28 T

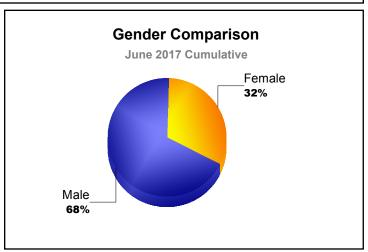
As of June 2017 Cumulative

Year	New Clubs	Dropped Clubs	Gain/ Loss Clubs	New Members	Charter Members	Reinstate Members	Transfer Members	Total Member Added	Total Members Dropped	Gain/ Loss Members
2012-2013	0	0	0	78	0	7	0	85	-112	-27
2013-2014	0	0	0	77	0	8	4	89	-89	0
2014-2015	0	-2	-2	77	0	3	0	80	-139	-59
2015-2016	0	-1	-1	93	0	1	0	94	-142	-48
2016-2017	0	-1	-1	75	0	7	0	82	-99	-17
Average	0	-1	-1	80	0	5	1	86	-116	-30









MBR0065 Page 1 of 1 7/21/2017 12:52:47PM